

## **Process controllers**

LED process controllers

2 analogue signal inputs + 2 limit values or analogue output

573



The process controller with 2 analogue inputs can be used in both single channel mode as well as in dual channel. In dual channel mode, all arithmetic operations are available for displaying the sum total, difference, ratio or the product. Inputs and outputs can be scaled separately.

Can be used as a simple process signal converter, process controller (ON/OFF controller) or for complex measuring tasks, where the relationship between two values, one to the other, must be monitored, calculated or further processed in a higher-level controller.





















17...260 V Power supply

AC/DC

DIN front bezel

High protection

with gloves

LED display

Output

#### **Innovative**

- 2 separate freely scalable analogue inputs +/-10 V, 0 ...10 V and 0/4 ... 20 mA, resolution 14 bit
- Tare function the unit can be set to 0 for any input voltage
- Programmable linearization: with up to 16 control points, input via key-pad or via the teach-in function
- Averaging measurement over 2 to 16 measuring cycles, for use with serious fluctuations of the input signals
- · Easy to programme the desired display value is simply keyedin for a specific input signal
- · Fast 25 ms sampling rate per channel alternating

### Compact and multifunctional

- Up to 3 display values in one device, display A. display B + display calculated based on A and B
- AC and DC power supply in one device
- Simple menu-driven programming with just 2 keys, as well as tare or teach-in key
- Can be used as a simple process signal converter, process controller (ON/OFF controller) or for complex measuring tasks where the relationship between two values, one to the other, must be monitored, calculated or further processed in a higher-level controller
- · Mathematical operation of the measured values of inputs A and B. The result can also if required be multiplied, divided or added to an offset value, in order to obtain the desired display
- Analogue output 0/4 ... 20 mA, +/-10 V or 0 ... 10 V
- · 2 fast PNP switching outputs, 50 ms, with switching hysteresis, step or tracking preset
- · Programmable display refresh time

### **Order specifications**

Process controller with 2 outputs

Process controller with analogue output

6.573.011.E00 <sup>1)</sup>

6.573.012.E90 <sup>1)</sup>

Delivery specifications

- Process controller 573

Gasket

- Mounting kit

Manual German/English

Accessories	Dimensions in mm [inch]	Order-No.
Mounting frame with cut-out 92 x 45 [3.62 x 1.77]	For snap-on mounting on 35 [1.38] top-hat DIN rail, for counters 96 x 48 [3.74 x 1.89] grey	G300005

Suitable gaskets as well as further accessories can be found in the accessories section or in the accessories area of our website at: www.kuebler.com/accessories.



# **Process controllers**

# LED process controllers 2 analogue signal inputs + 2 limit values or analogue output 573

### Technical data

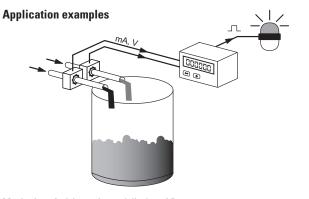
General technical data	
Display	LED display, 15 mm [0.59"] high 6 decades
Operating temperature	0°C +45°C [+32°F +113°F] (non-condensing)
Storage temperature	-25°C +70°C [-13°F +158°F]

Electrical characteristics				
Power supply		17 30 V DC (Nominal voltage: 24 V DC) 115/230 V AC ± 12.5 %		
Current consu	mption 18 V 24 V 30 V	110 mA 90 mA 80 mA		
Power consur	nption AC	7.5 VA		
Auxiliary power supply output for sensors (for AC and DC supply)		24 V DC ± 15%, 100 mA		
EMC	Immunity to interference Emitted interference	EN 55011 class B EN 61000-6-2		
Device safety	Designed to Protection class Application area	EN 61010 part 1 2 Pollution level 2		

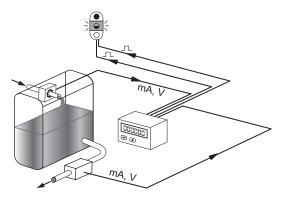
Mechanical characteristics			
Housing		Noryl UL94–V-0	
Weight		approx. 200 g [7.05 oz]	
Protection		IP65 (front side) IP20 (rear side)	
Connection terminals	signal AC supply	max. 1.5 mm <sup>2</sup> [AWG 15] max. 2.5 mm <sup>2</sup> [AWG 13]	

Measuring signal inputs		
2 analogue inputs		0 20 mA, 4 20 mA -10 +10 V, 0 10 V
Input resistance	current voltage	Ri = 100 Ohm Ri = 30 kOhm
Measuring time per channel		25 ms (alternating)
Resolution		14 bit (13 bit + sign)
Accuracy		±0.1% ± 1 digit

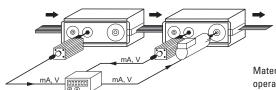
Outputs		
Switching outputs	response time	2 x PNP, max. 35 V, max. 150 mA max. 50 ms
Analogue output	response time	0 20 mA, 4 20 mA (max. 300 0hm) -10 +10 V, 0 10 V (max. 2 mA) max. 57 ms (analogue output 7 ms after detection of the measurement value)
Resolution		14 bit (13 bit + sign)



 $\label{eq:monitoring} \mbox{ Monitoring of mixing ratios and display of flow rate} \\$ 



Level monitoring and adjustment, display of inflow and outflow



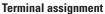
Material stretching, as well as monitoring of synchronous operation, with display of individual speeds

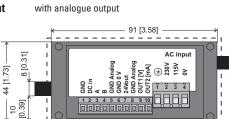


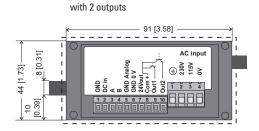
# **Process controllers**

## LED process controllers 2 analogue signal inputs + 2 limit values or analogue output

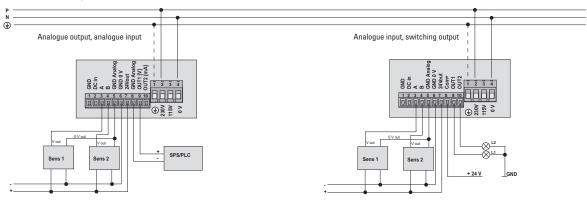
**573** 





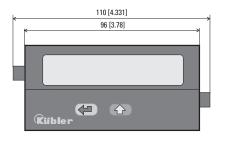


### **Connection example**



#### **Dimensions**

Dimensions in mm [inch]



Panel cut-out 91 x 44 [3.58 x 1.73]

