

Compact magnetic

Sendix M3658 / M3678 (shaft / hollow shaft)

CANopen



The Sendix M3658 and Sendix M3678 absolute encoders - singleturn with CANopen interface and magnetic sensor technology boast a resolution of 14 bits.

With a protection rating of up to IP69k, these encoders are resistant to shock and to extreme fluctuations in temperature, making them ideal for use in the most demanding outdoor applications.























High rotational

Temperature

Safe technology

- · Increased resistance against vibration and installation errors.
- Sturdy bearing construction in Safety-Lock[™] design.
- · Resistant die-cast-housing and protection up to IP69k.

Versatile applications

- CANopen encoder profile DS406 V3.2.
- Fast determination of the operating status via two-colour LED.
- · With M12 connector or cable connection.

Safety-LockplusTM

IP69k protection on the flange side, robust bearing assemblies with interlocking bearings, mechanically protected shaft seal



Sensor-ProtectTM

Fully encapsulated electronics, separate mechanical bearing assembly

Protection

Protection

1 = IP67

2 = IP69k

1 = IP67

2 = IP69k



Order code shaft version 8.M3658

2|X|C|X 0000

If for each parameter of an encoder the underlined preferred option is selected, then the delivery time will be 10 working days for a maximum of 10 pieces Qts. up to 50 pcs. of these types generally have a delivery time of 15 working days



a Flange

2 = synchro flange, ø 36 mm [1.42"]

b Shaft (ø x L), with flat $3 = \emptyset 6 \times 12.5 \text{ mm} [0.24 \times 0.49"]$ $6 = \emptyset 8 \times 12.5 \text{ mm} [0.32 \times 0.49"]$

 $5 = \emptyset 1/4$ " x 12.5 mm [0.49"]

Interface / power supply

C = CANopen DS301 V4.02 / 8 ... 30 V DC

1 Type of connection

2 = radial cable, 1 m [3.28] PUR 4 = M12 connector, 5-pin, radial

e Fieldbus profile

21 = CANopen encoder profil DS406 V3.2

Optional on request

- seawater-resistant

- special cable length

Order code hollow shaft 8.M3678

|X|X|C|X8000 If for each parameter of an encoder the underlined preferred option is selected, then the delivery time will be 10 working days for a maximum of 10 pieces.



a Flange

2 = with spring element long

5 = with stator coupling, ø 46 mm [1.81"]

Hollow shaft

 $2 = \emptyset 6 \text{ mm} [0.24"]$

 $4 = \emptyset 8 \text{ mm } [0.32"]$ $6 = \emptyset 10 \text{ mm} [0.39"]$

3 = 0.01/4"

Interface / power supply C = CANopen DS301 V4.02 / 8 ... 30 V DC

0

d Type of connection 2 = radial cable, 1 m [3.28] PUR 4 = M12 connector, 5-pin, radial

e Fieldbus profile

21 = CANopen encoder profil DS406 V3.2

Qts. up to 50 pcs. of these types generally have a delivery time of 15 working days.



Optional on request - seawater-resistant

161



Compact magnetic Sendix M3658 / M3678 (shaft / hollow shaft) CANopen

| 3 | | er meeter, andere (entite), memeet entite, | | | |
|---|---|--|----------------------|--|--|
| Mounting accessory for shaft encoders Order no. | | | | | |
| Coupling | | bellows coupling ø 19 mm [0.75"] for shaft 6 mm [0.24"] | 8.0000.1102.0606 | | |
| Mounting accessory f | or hollow shaft encoders | | Order no. | | |
| Cylindrical pin, long for torque stops | 8[0,31] 5[0,2] SW7 [0,28] 9 30 [1,18] | with fixing thread | 8.0010.4700.0000 | | |
| Connection technolog | I Y | | Order no. | | |
| Connector, self-assembly (straight) | | M12 female connector with coupling nut | 8.0000.5116.0000 | | |
| Cordset, pre-assembled | | M12 female connector with coupling nut, 6 m [19.69'] PVC cable | 05.00.6091.A211.006M | | |

Further accessories can be found in the accessories section or in the accessories area of our website at: www.kuebler.com/accessories.

Additional connectors can be found in the connection technology section or in the connection technology area of our website at: www.kuebler.com/connection_technology.

Technical data

| Mechanical characterist | | | |
|---------------------------------|---------------------------------------|--------------------------|--|
| Max. speed | | 6000 min ⁻¹ | |
| Starting torque - at 20°C [68°F | < 0.06 Nm | | |
| Load capacity of shaft | radial | 40 N | |
| | axial | 20 N | |
| Weight | | approx. 0.2 kg [7.06 oz] | |
| Protection acc. to EN 60529/D | IP67 / IP69k | | |
| Working temperature range | -40°C +85°C | | |
| | | [-40°F +185°F] | |
| Material | shaft/hollow shaft | stainless steel | |
| | flange | aluminium | |
| | housing | | |
| | cable | PUR | |
| Shock resistance acc. EN 600 | 5000 m/s ² , 6 ms | | |
| Vibration resistance acc. EN 6 | 300 m/s ² , 10 2000 Hz | | |
| Permanent shock resistance | 1000 m/s ² , 2 ms | | |
| Vibration (broad-band randon | 5 2500 Hz, 100 m/s ² - rms | | |

| Electrical characteristics | | | | | |
|--|---------------------------|--|--|--|--|
| Power supply | 8 30 V DC | | | | |
| Current consumption (no load) | max. 25 mA | | | | |
| Reverse polarity protection of the power supply $(+V)$ | yes | | | | |
| Measuring range | 360° | | | | |
| Absoulte accuracy, 25°C [77°F] | ±1° | | | | |
| Repeat accuracy, 25°C [77°F] | ±0.2° | | | | |
| Data refresh rate | 400 μs | | | | |
| CE compliant acc. to | EMC guideline 2004/108/EC | | | | |
| RoHS compliant acc. to | guideline 2011/65/EU | | | | |

| Interface characteristics CANopen | | | | | |
|-------------------------------------|---|--|--|--|--|
| Resolution | 1 16384 (14 bit), (scaleable: 1 16384) | | | | |
| Default value 16384 (14 bit) | | | | | |
| Code | binary | | | | |
| Interface | CAN High-Speed according to ISO 11898, Basic- and Full-CAN, CAN Specification 2.0 B | | | | |
| Protocol | CANopen profile DS406 V3.2 with manufacturer-specific add-ons LSS-Service DS305 V2.0 | | | | |
| Baud rate | 10 1000 kbit/s (software configurable) | | | | |
| Node address | 1 127 (software configurable) | | | | |
| Termination | software configurable | | | | |
| LSS Protocol | CIA LSS protocol DS305, global command support for node address and baud rate, selective commands via attributes of the identity object | | | | |

Diagnostic LED (two-colour, red/green) LED ON or blinking red error display green status display



Compact magnetic

Sendix M3658 / M3678 (shaft / hollow shaft)

CANopen

General information about CANopen

The CANopen encoders of the M3658 and M3678 series support the latest CANopen communication profile according to DS301 V4.02 .

In addition, device specific profiles like the encoder profile DS406 V3.2 are available.

The following operating modes may be selected: Polled Mode, Cyclic Mode, Sync Mode. Moreover, scale factors, preset values, limit switch values and many other additional parameters can be programmed via the CANbus.

When switching the device on, all parameters are loaded from an EEPROM, where they were saved previously to protect them against power-failure.

The following output values may be combined in a freely variable way as PDO (PDO mapping): **position, speed** as well as the **status of the working area**.

The encoders are available with a connector or a cable connection.

The device address and baud rate can be set/modified by means of the software.

The two colour LED located on the back indicates the operating or fault status of the CANbus, as well as the status of the internal diagnostics.

CANopen communication profile DS301 V4.02

Among others, the following functionality is integrated.

Class C2 functionality:

- · NMT Slave.
- · Heartbeat Protocol.
- · Identity Object.
- · Error Behaviour Object.
- Variable PDO Mapping self-start programmable (power on to operational), 3 Sending PDO's.
- · Node address, baud rate and CANbus / programmable termination.

CANopen encoder profile DS406 V3.2

The following parameters can be programmed:

- · Event mode.
- 1 work area with upper and lower limit and the corresponding output states.
- · Variable PDO mapping for position, speed, work area status.
- Extended failure management for position sensing.
- User interface with visual display of bus and failure status 1 LED two colours.
- Customer-specific memory 16 Bytes.
- · Customer-specific protocol.
- "Watchdog controlled" device.

LSS protocol profile DS305 V2.0

- · Global support of Node-ID and baud rate.
- · Selective protocol via identity object (1018h).

CANbus connection

The CANopen encoders are equipped with a Bus trunk line in various lengths and can be terminated in the device.

The devices do not have an integrated T-coupler nor they are looped internally and must therefore only be used as end devices.

If possible, drop lines should be avoided, as in principle they lead to signal reflections. As a rule the reflections caused by the drop lines are not critical, if they have completely decayed before the point in time when the scanning occurs.

The sum of all the drop lines should not, for a particular baud rate, exceed the maximum length Lu.

Lu < 5 m [16.40'] cable length for 125 Kbit.

 ${f Lu} < 2 \ {f m} \ [6.56']$ cable length for 250 Kbit.

 $\boldsymbol{Lu} < 1 \text{ m } [3.28']$ cable length for 1 Mbit.

When used as a drop line, the termination resistor should not be activated.

For a network with 3 encoders and 250 Kbit the maximum length of the drop line/encoder must not exceed 70 cm.

Terminal assignment

| Interface | Type of connection | Cable (isolate unused wires individually before initial start-up) | | | | | |
|-----------|--------------------|---|----|-----|---------|-------|-------|
| С | 2 | Signal: | +V | 0 V | CAN_GND | CAN_H | CAN_L |
| | | Cable colour: | BN | WH | GY | GN | YE |

| Interface | Type of connection | M12 connector | | | | | |
|-----------|--------------------|---------------|----|-----|---------|-------|-------|
| С | 4 | Signal: | +V | 0 V | CAN_GND | CAN_H | CAN_L |
| | | Pin: | 2 | 3 | 1 | 4 | 5 |

Top view of mating side, male contact base



M12 connector, 5-pin



Compact magnetic

Sendix M3658 / M3678 (shaft / hollow shaft)

CANopen

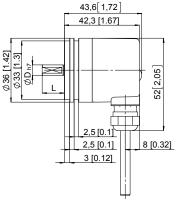
Dimensions shaft version

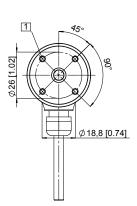
Dimensions in mm [inch]

Synchro flange, ø 36 [1.42] Flange type 2

(drawing with cable)

1 4 x M3, 6 [0.24] deep



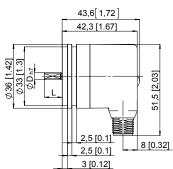


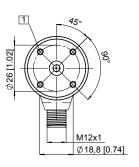
Synchro flange, ø 36 [1.42] Flange type 2

(drawing with M12 connector)

1 4 x M3, 6 [0.24] deep

| D | L | Fit |
|----------|-------------|-----|
| 6 [0.24] | 12.5 [0.49] | h7 |
| 8 [0.32] | 12.5 [0.49] | h7 |
| 1/4" | 12.5 [0.49] | h7 |



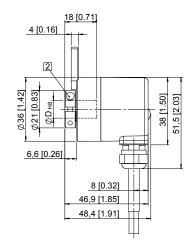


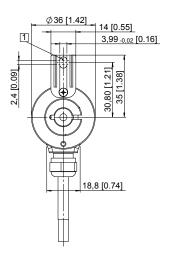
Dimensions hollow shaft version

Dimensions in mm [inch]

Flange with spring element long Flange type 2

- 1 Torque stop slot, recommendation: cylindrical pin DIN 7, ø 4 [0.16]
- 2 Recommended torque for the clamping ring 0.7 Nm





Flange with stator coupling, ø 46 [1.81] Flange type 5

1 Recommended torque for the clamping ring 0.7 Nm

